

## EMC

### E20-690 Exam

**VNX Solutions Specialist Exam for Platform Engineers** 

Thank you for Downloading E20-690 exam PDF Demo

### You can Buy Latest E20-690 Full Version Download

https://www.certkillers.net/Exam/E20-690

### Version: 8.0

### **Question: 1**

Which VNX enclosures use a common motherboard architecture?

A. DME and SPE

- B. DPE and SPE
- C. DPE and 25-drive DAE
- D. Control Station and DME

Answer: A

#### **Question: 2**

What protocols does the Data Mover support?

A. CIFS, NFS, pNFS and MPFS B. CIFS, pNFS, and SCSI C. MPFS, HTTP, FTP, and NFS D. NFS, FC, and CIFS

**Answer: A** 

### **Question: 3**

What are the minimum components required to configure a VNX5500 for Block storage system?

A. Control Station, SP, DAE B. Control Station, SP, DME C. SP, DME, DAE D. SPS, SPE, DAE

Answer: D

### **Question: 4**

Which kind of back-end bus connectivity is supported on a VNX storage system?

A. 4 lane 6 Gb/s SASB. 4 lane 6 Gb/s FCC. 2 lane 6 Gb/s SASD. 2 lane 6 Gb/s FC

Answer: A

### Question: 5

How are SAS bus hardware IDs configured for the VNX enclosures?

- A. Automatically assigned during system boot process
- B. Assigned by the address switch located on each enclosure
- C. Assigned by Unisphere Service Manager
- D. Assigned by the Backend Bus Reset Wizard in Unisphere

Answer: A

#### Question: 6

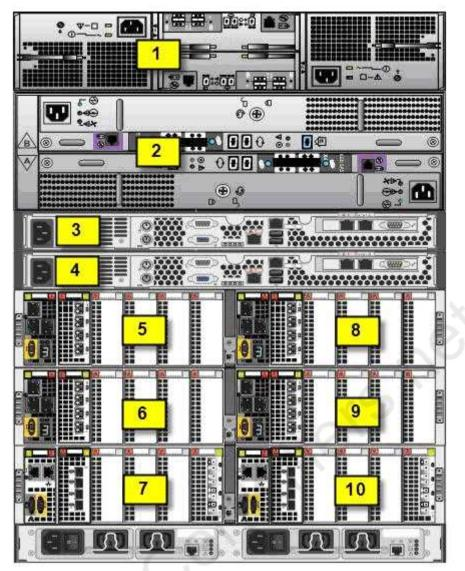
A customer asks your help in determining which types of DPE and disk drives are supported in a VNX storage system. How would you respond?

- A. 2U DPE with either fifteen 2.5" SAS or twenty-five 3.5" EFD disk drives
- B. 3U DPE with either fifteen 3.5" EFD, SAS or twenty-five 2.5" SAS disk drives
- C. 4U DPE with either fifteen 3.5" FC, EFD or twenty-five .2.5" SAS disk drives
- D. 3U DPE with either fifteen 2.5" EFD, FC or twenty-five 2.5" EFD disk drives

Answer: B

Question: 7

Refer to the exhibit.



Where is DM 3 located?

- A. Location 6
- B. Location 5
- C. Location 7
- D. Location 10

Answer: A

### **Question: 8**

What IP address is assigned to the eth2 interface on a Control Station?

- A. IP address for the B management network
- B. IP address for the A management network
- C. Public IP address for the customer's network

D. IP address for the peer Control Station

Answer: A

### Question: 9

What IP address is assigned to the eth3 interface on a Control Station?

- A. IP address for the A management network
- B. IP address for the B management network
- C. Public IP address for the customer's network
- D. IP address for the peer Control Station

Answer: C

Question: 10

Refer to the exhibit.

°⊕° 2	
8003×418×	
5	8
6	9
7	10

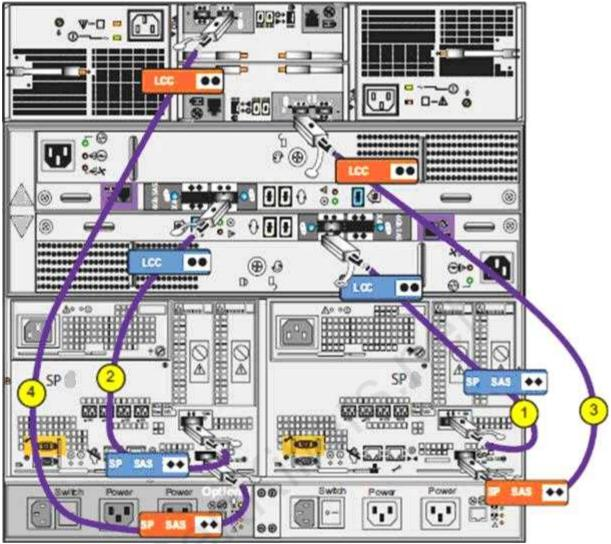
Which component is located in location 3?

- A. CS 1
- B. CS 0
- C. DAE 0
- D. DAE 1

Answer: A

### Question: 11

Refer to the exhibit.



Which DAE and components does cable 1 connect?

A. SP A slot 0 port 1 to the SAS expander on DAE 0 LCC A

B. SP A slot 0 port 0 to the SAS expander on DAE 1 LCC A

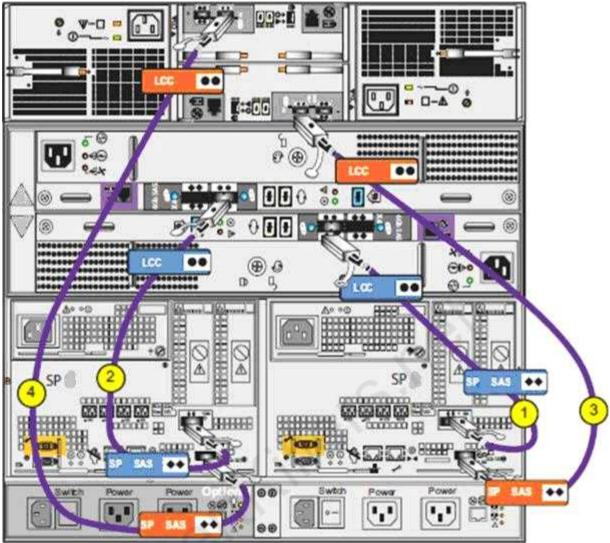
C. SP B slot 0 port 0 to the SAS expander on DAE 1 LCC B

D. SP B slot 0 port 1 to the SAS expander on DAE 0 LCC B  $\,$ 

Answer: A

### Question: 12

Refer to the exhibit.



Which DAE and components does cable 2 connect?

- A. SP A slot 0 port 0 to the SAS expander on DAE 1 LCC A
- B. SP B slot 0 port 1 to the SAS expander on DAE 0 LCC B
- C. SP B slot 0 port 0 to the SAS expander on DAE 1 LCC B
- D. SP A slot 0 port 1 to the SAS expander on DAE 0 LCC A

Answer: B

### **Question: 13**

Where can you find the widest range of resources for VNX-related information?

- A. VNX Family Product Page
- B. Support by Product
- C. Partners Web Page
- D. IP Storage Handbook

Answer: A

#### **Question: 14**

A new VNX Unified system has been installed. The engineer would like to verify that the hosts are running a supported operating system and EMC PowerPath software version. What resource should be used?

- A. VNX Simple Support Matrix
- B. VNX Procedure Generator
- C. VNX Installation Toolkit
- D. VNX Product Support Bulletins

**Answer: A** 

### **Question: 15**

Which resource is required for all VNX activities performed by EMC and Partner personnel?

- A. Simple VNX Support Matrix
- B. Host Connectivity Guide
- C. VNX Procedure Generator
- D. Interoperability Matrices

Answer: C

### **Question: 16**

Where can you obtain the VNX Procedure Generator?

- A. EMC Services Partner Web
- B. VNX Installation Toolkit
- C. Unisphere Service Manager
- D. Unisphere

Answer: A

#### Question: 17

Where is the collect\_support\_materials command located?

A. /nas/tools

- B. /nas/sbin
- C. /nas/bin
- D. /nas/var/emcsupport

Answer: A

### **Question: 18**

What comprehensive information should you gather when investigating a VNX performance issue, where back-end configuration is a consideration?

- A. SP Collects, and NFS statistics
- B. collect\_support\_materials, and SP Collects
- C. CIFS statistics, and the back-end device layout
- D. collect\_support\_materials, and EMC Grab

Answer: B

#### **Question: 19**

An engineer is diagnosing a VNX File system. Which file-specific data do you send them?

A. collect\_support\_materials

- **B. SP Collects**
- C. SYR data
- D. panic dump

Answer: A

### Question: 20

An EMC service engineer is tasked with installing a VNX Block storage system with an SPE. After a period of 10 minutes, SP A has booted successfully and SP B's status LED is still flashing amber. The service engineer verifies that the cabling is correct. What is one explanation for why SP B will not boot?

- A. The top LCC in DAE 0 is faulted
- B. I/O module 1 in the right SP is faulted
- C. The bottom LCC in DAE 0 is faulted
- D. I/O module 1 in the left SP is faulted

Answer: A

### Thank You for trying E20-690 PDF Demo

To Buy Latest E20-690 Full Version Download visit link below

https://www.certkillers.net/Exam/E20-690

# Start Your E20-690 Preparation

[Limited Time Offer] Use Coupon "CKNET" for Further discount on your purchase. Test your E20-690 preparation with actual exam questions.