

Microsoft

70-532 Exam

Microsoft Developing Microsoft Azure Solutions Exam Microsoft

Thank you for Downloading 70-532 exam PDF Demo

You can Buy Latest 70-532 Full Version Download

https://www.certkillers.net/Exam/70-532

https://www.certkillers.net

Version: 17.0

Case Study: 1

Web-based Solution

Background

You are developing a web-based solution that students and teachers can use to collaborate on written assignments. Teachers can also use the solution to detect potential plagiarism, and they can manage assignments and data by using locally accessible network shares.

Business Requirements

The solution consists of three parts: a website where students work on assignments and where teachers view and grade assignments, the plagiarism detection service, and a connector service to manage data by using a network share.

The system availability agreement states that operating hours are weekdays between midnight on Sunday and midnight on Friday.

Plagiarism Service

The plagiarism detection portion of the solution compares a new work against a repository of existing works. The initial dataset contains a large database of existing works. Teachers upload additional works. In addition, the service itself searches for other works and adds those works to the repository.

Technical Requirements

Website

The website for the solution must run on an Azure web role.

Plagiarism Service

The plagiarism detection service runs on an Azure worker role. The computation uses a random number generator. Certain values can result in an infinite loop, so if a particular work item takes longer than one hour to process, other instances of the service must be able to process the work item. The Azure worker role must fully utilize all available CPU cores. Computation results are cached in local storage resources to reduce computation time.

Repository of Existing Works

The plagiarism detection service works by comparing student submissions against a repository of existing works by using a custom matching algorithm. The master copies of the works are stored in Azure blob storage. A daily process synchronizes files between blob storage and a file share on a virtual machine (VM). As part of this synchronization, the ExistingWorkRepository object adds the files to Azure Cache to improve the display performance of the website. If a student's submission is overdue, the Late property is set to the number of days that the work is overdue. Work files can be downloaded by using the Work action of the TeacherController object

Network Connector

Clients can interact with files that are stored on the VM by using a network share. The network permissions are configured in a startup task in the plagiarism detection service.

Service Monitoring

The CPU of the system on which the plagiarism detection service runs usually limits the plagiarism detection service. However, certain combinations of input can cause memory issues, which results in decreased performance. The average time for a given computation is 45 seconds. Unexpected results during computations might cause a memory dump. Memory dump files are stored in the Windows temporary folder on the VM that hosts the worker role.

Security

Only valid users of the solution must be able to view content that users submit. Privacy regulations require that all content that users submit must be retained only in Azure Storage. All documents that students upload must be signed by using a certificate named DocCert that is installed in both the worker role and the web role.

Solution Development

You use Microsoft Visual Studio 2013 and the Azure emulator to develop and test both the compute component and the storage component. New versions of the solution must undergo testing by using production data.

Scaling

During non-operating hours, the plagiarism detection service should not use more than 40 CPU cores. During operating hours, the plagiarism detection service should automatically scale when 500 work items are waiting to be processed. To facilitate maintenance of the system, no plagiarism detection work should occur during non-operating hours. All ASP.NET MVC actions must support files that are up to 2 GB in size.

Biographical Information

Biographical information about students and teachers is stored in a Microsoft Azure SQL database. All services run in the US West region. The plagiarism detection service runs on Extra Large instances.

Solution Structure

Relevant portions of the solution files are shown in the following code segments. Line numbers in the code segments are included for reference only and include a two-character prefix that denotes the specific file to which the line belongs.

```
Diagnostics.wadcfg

DG01 <?xml version="1.0" encoding="utf-8" ?>

DG02 <DiagnosticMonitorConfiguration

DG03 xmlns="http://schemas.microsoft.com/ServiceHosting/2010/10/DiagnosticsConfiguration"

DG04 configurationChangePollInterval="PT1M"

DG05 overallQuotaInMB="4096">

CPerformanceCounters bufferQuotaInMB="0" scheduledTransferPeriod="PT30M">

CPerformanceCounterConfiguration counterSpecifier="\System\Context Switches/

sec" sampleRate="PT30S" />
```

ExistingWorkRepository.cs

DG08

</PerformanceCounters>

DG09 </DiagnosticMonitorConfiguration>

```
EW01 public static class ExistingWorkRepository
EW02 {
       public static void PopulateCache(string subject, string workId)
EW03
EW04
         var account = Storage.Account();
EW05
         var container = account.CreateCloudBlobClient().GetContainerReference("work" + subject);
EW06
EW07
         var body = container.GetBlockBlobReference(workId).DownloadText();
EW08
         var cache = new DataCacheFactory().GetCache(subject);
         cache.Add(workId, body);
EW09
EW10
      }
EW11 }
```

PlagiarismCalculation.ps1

```
PC01 public class PlagiarismCalculation
PC02 {
PC03
      public double Compute(Work essay)
PC04
        var score = default(double):
PC05
PC06
        var account = Storage.Account():
        var cloudTableClient = account.CreateCloudTableClient():
PC97
        var cloudBlobClient = account.CreateCloudBlobClient();
PC08
        var existingWorks = cloudTableClient.GetTableReference("library").CreateOuery<Work>();
PC09
        var container = cloudBlobClient.GetContainerReference("work" + subject);
PC10
        foreach (var work in existingWorks.Execute())
PC11
PC12
          work.Body = container.GetBlockBlobReference(work.PartitionKey).DownloadText();
PC13
PC14
          score = GetMaxScore(essay, work, score);
PC15
PC16
        return score;
PC17
PC18
PC19
       private double GetMaxScore(Work work, Work previousWork, double previous)
PC20
        var rootPath = RoleEnvironment.GetLocalResource("ComputeResults").RootPath;
PC21
PC22
PC23
        return score;
PC24
PC25 }
```

SetupNetworkAccess.ps1

```
SN01 $acl = New-AzureAclConfig

SN02 Set-AzureAclConfig -AddRule -ACL $acl -Order 400 -Action permit `

-RemoteSubnet "192.168.5.1/24" -Description "Access for Northwood"

SN03 Set-AzureAclConfig -AddRule -ACL $acl -Order 200 -Action permit `

-RemoteSubnet "10.181.11.1/16" -Description "Access for Contoso, Ltd"

SN04 Get-AzureVM -ServiceName "FileService" -Name "FS" | `

Add-AzureEndpoint -Name "Files" -Protocol tcp -Localport 445 `

-PublicPort 445 -ACL $acl | Update-AzureVM
```

```
TeacherController.cs
TC01 public class TeacherController : Controller
TC02 {
       public ActionResult Work(string workId, string subject)
TC03
TC04
TC05
TC06
      public ActionResult Upload(string workId, string subject)
TC07
TC08
TC09
TC10
      private static bool CheckDay(DateTime dt)
TC11
TC12
        if ((dt.DayOfWeek == DayOfWeek.Saturday) || (dt.DayOfWeek == DayOfWeek.Sunday))
TC13
TC14
          return true;
TC15
        return false;
TC16
TC17
     private static CloudQueueMessage BuildMessage(params string[] args)
TC18
TC19
        return new CloudQueueMessage(string.Join("/", args));
TC20
TC21 }
Work.cs
WK01 public class Work : TableEntity
```

```
WK02 {
WK03
       public string Body { get; set; }
WK04
       public string Author { get; set; }
       public bool IsReference { get; set; }
WK05
WK06
       public int Late { get; set; }
WK97
       [IgnoreProperty]
       public string Subject
WK08
WK09
WK10
         get { return RowKey; }
WK11
         set { RowKey = value; }
WK12
WK13
       [IgnoreProperty]
WK14
       public string WorkId
WK15
WK16
         get { return PartitionKey; }
WK17
         set { PartitionKey = value; }
WK18
WK19 }
```

WorkerRole.cs

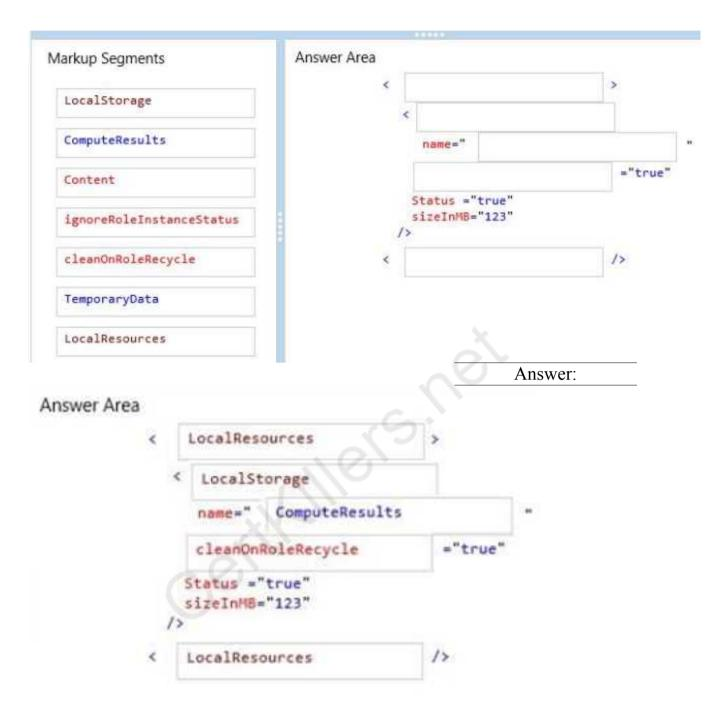
```
WR01 public class WorkerRole : RoleEntryPoint
WR02
WR03
       public override void Run()
WR04
WR05
         var account = Storage.Account();
        var queue = account.CreateCloudQueueClient().GetQueueReference("checkwork");
WR06
WR07
        var service = new PlagiarismCalculation();
WR08
        foreach (var queueMessage in GetWork(queue))
WR09
          var parts = queueMessage.AsString.Split(new[] {"/"},StringSplitOptions.None);
WR10
WR11
          service.Compute(parts[0], parts[1]);
WR12
      }
WR13
WR14
      private IEnumerable<CloudQueueMessage> GetWork(CloudQueue queue)
WR15
WR16
WR17
WR18 }
```

Question: 1

DRAG DROP

You need to configure storage for the solution.

What should you do? To answer, drag the appropriate XML segments to the correct locations. Each XML segment may be used once, more than once, or not at all. You may need to drag the split bar between panes or scroll to view content.



Ref: http://msdn.microsoft.com/en-us/library/azure/ee758708.aspx

Question: 2

You are deploying the web-based solution in the West Europe region.

You need to copy the repository of existing works that the plagiarism detection service uses. You must achieve this goal by using the least amount of time.

What should you do?

- A. Copy the files from the source file share to a local hard disk. Ship the hard disk to the West Europe data center by using the Azure Import/Export service.
- B. Create an Azure virtual network to connect to the West Europe region. Then use Robocopy to copy the files from the current region to the West Europe region.
- C. Provide access to the blobs by using the Microsoft Azure Content Delivery Network (CDN). Modify the plagiarism detection service so that the files from the repository are loaded from the CDN.
- D. Use the Asynchronous Blob Copy API to copy the blobs from the source storage account to a storage account in the West Europe region.

Answer: D

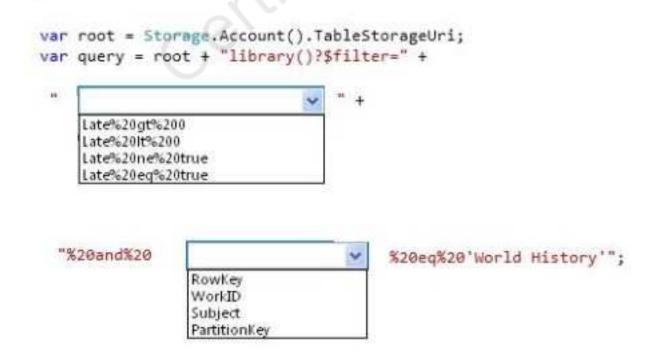
Ref: http://blogs.msdn.com/b/windowsazurestorage/archive/2012/06/12/introducing-asynchronous-cross-account-copy-blob.aspx

Question: 3

HOTSPOT

You need to find all existing works about World History that are overdue and are stored in the repository.

How should you complete the relevant code? To answer, select the appropriate option or options in the answer area.



Answer:

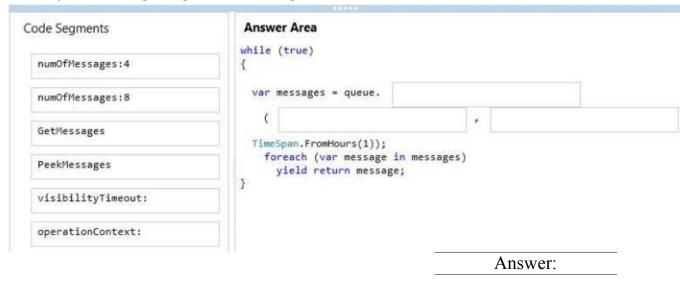
Answer Area



Question: 4 DRAG DROP

You need to insert code at line WR16 to implement the GetWork method.

How should you complete the relevant code? To answer, drag the appropriate code segment to the correct location. Each code segment may be used once, more than once, or not at all. You may need to drag the split bar between panes or scroll to view content.



Question: 5 HOTSPOT

The Compute method in the PlagiarismCalculation class takes a significant amount of time to load existing works from blob storage. To improve performance, the service must load existing works from the cache.

You need to modify the Compute method in the class PlagiarismCalculation.

How should you modify the method? To answer, select the appropriate option or options in the answer area.

```
var existingWorks =

cloudTableClient.GetTableReference("library").CreateQuery<Work>();

var cache = new DataCachelessay.Author);
var cache = new DataCachelessay.Subject);
var cache = new DataCacheltemKey(essay.Author, "body");
var cache = new DataCacheltemKey(essay.Subject, "body");

foreach (var work in existingWorks.Execute())
{

work.Body = cache.Get(work.Body).ToString();
work.Body = cache.Get(work.RowKey).ToString();
work.Body = cache.Get(work.PartitionKey).ToString();
work.Body = cache.Get(work.PartitionKey).ToString();

work.Body = cache.Get(work.PartitionKey).ToString();
}

score = compute(essay, work, score);
}

Answer:
```

```
var existingWorks =

cloudTableClient.GetTableReference("library").CreateQuery<Work>();

var cache = new DataCache(essay.Authon;
var cache = new DataCache(essay.Subject)
var cache = new DataCache(temKey(essay.Author, "body");
var cache = new DataCache(temKey(essay.Subject, "body");

foreach (var work in existingWorks.Execute())
{

    work.Body = cache.Get(work.Body).ToString@;
    work.Body = cache.Get(work.RowKey).ToString@;
    work.Body = cache.Get(work.RowKey).ToString@;
    work.Body = cache.Get(work.PartitionKey).ToString@;
    score = compute(essay, work, score);
}
```

Ouestion: 6

You update the portion of the website that contains biographical information about students.

You need to provide data for testing the updates to the website.

Which approach should you use?

- A. Use SQL Server data synchronization.
- B. Use the Active Geo-Replication feature of Azure SQL Database.
- C. Use SQL Replication.
- D. Use the Geo-Replication feature of Azure Storage.

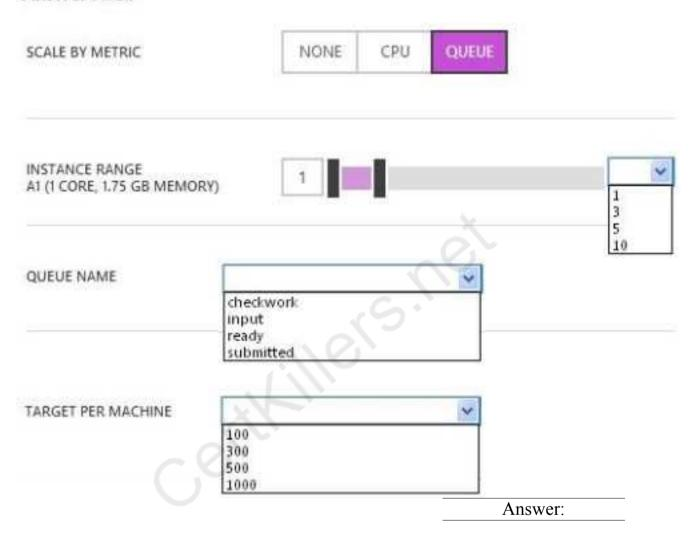
Answer:	A

Question: 7

HOTSPOT

You need to configure scaling for the plagiarism detection service.

What should you do? To answer, select the appropriate values in the dialog box in the answer area.



Answer Area CPU QUEUE NONE SCALE BY METRIC INSTANCE RANGE A1 (1 CORE, 1.75 GB MEMORY) QUEUE NAME checkwork input ready submitted TARGET PER MACHINE 100 300 500

Question: 8 HOTSPOT

You need to implement the Work action on the TeacherController object. How should you complete the relevant code? To answer, select the appropriate options in the answer area.

1000

```
var disposition = string.Format("attachment; filename=\"{0}\"", workId);
var account = Storage.Account();
var cloudBlobClient = account.CreateCloudBlobClient();
var server = cloudBlobClient.StorageUri;
var blobName = new Uri(string.Format("{0}/{1}/{2}", server,
 "work" + subject
 workId
 disposition
 blob#ame
                              ));
 "work" + subject
 workId
 disposition
 blob#ame
var blob = cloudBlobClient.GetBlobReferenceFromServer(blobName);
var contentLength = blob.Properties.Length.ToString();
Response.Buffer = false:
Response.AddHeader("Content-Disposition", disposition);
Response.AddHeader("Content-Length", contentLength);
Response.ContentType = "application/octet-stream";
Response.Flush();
blob.DownloadToStream(
                                                     );
                        Response.OutputStream
                        Request.InputStream
                        blob.OpenRead()
HttpContext.ApplicationInstance.CompleteRequest();
return new EmptyResult();
                                                      Answer:
```

```
var disposition = string.Format("attachment; filename=\"{0}\"", workId);
var account = Storage.Account();
var cloudBlobClient = account.CreateCloudBlobClient();
var server = cloudBlobClient.StorageUri;
var blobName = new Uri(string.Format("{0}/{1}/{2}", server,
 "work" + subject
 workid
 disposition
 blobttame
                               ));
 "work" + subject
 workId
 disposition
 blob#ame
var blob = cloudBlobClient.GetBlobReferenceFromServer(blobName);
var contentLength = blob.Properties.Length.ToString();
Response.Buffer = false;
Response.AddHeader("Content-Disposition", disposition);
Response.AddHeader("Content-Length", contentLength);
Response.ContentType = "application/octet-stream";
Response.Flush();
blob.DownloadToStream(
                                                     );
                        Response.OutputStream
                        Request. Inputstream
                        blob.OpenRead()
HttpContext.ApplicationInstance.CompleteRequest();
return new EmptyResult();
```

Question: 9 DRAG DROP

You recently started working with a client named Contoso, Ltd. The client reports that hackers have compromised devices on its network.

You need to ensure that devices from Contoso cannot connect to your corporate network.

How should you complete the relevant Windows PowerShell script? To answer, drag the appropriate Azure PowerShell segment to the correct location. Each Azure PowerShell segment may be used once, more than once, or not at all. You may need to drag the split bar between panes or scroll to view content.

PowerShell Segments		Answer Area	
100		\$acl = New-AzureAclConfig Set-AzureAclConfig-AddRule-ACL \$ac	l -Action Deny
300		-Description "Security Fix" -Order	
500		-RemoteSubnet "	,,
192.168.5.1/24	0 0	Get-AzureVM -ServiceName "FileServi Set-AzureEndpoint -Name "Files" -Pro -Localport 445 -PublicPort 445 -ACL \$	otocol tcp `
10.181.11.1/16		-Localport 445 -PublicFort 445 -ACL 3	aci Opdate-Azurevivi
192.181.5.1/8		, , 6	
	1		
		Answer Area \$acl = New-AzureAclConfig	Answer:
100		\$acl = New-AzureAclConfig Set-AzureAclConfig-AddRule-ACL \$ac	
300		\$acl = New-AzureAclConfig Set-AzureAclConfig-AddRule-ACL \$ac	l -Action Deny `
100 300 500		\$acl = New-AzureAclConfig Set-AzureAclConfig-AddRule-ACL \$ac -Description "Security Fix" -Order -RemoteSubnet " 10.181.11.1/16 Get-AzureVM -ServiceName "FileServiceSet-AzureEndpoint -Name "Files" -Pro	I -Action Deny 00 " ice" -Name "FS" ` rotocol tcp `
PowerShell Segments 100 300 500 192.168.5.1/24 10.181.11.1/16	0	\$acl = New-AzureAclConfig Set-AzureAclConfig-AddRule-ACL \$ac -Description "Security Fix" -Order -RemoteSubnet " 10.181.11.1/16 Get-AzureVM -ServiceName "FileService"	I -Action Deny 00 " ice" -Name "FS" ` rotocol tcp `

Thank You for trying 70-532 PDF Demo

To Buy Latest 70-532 Full Version Download visit link below

https://www.certkillers.net/Exam/70-532

Start Your 70-532 Preparation

[Limited Time Offer] Use Coupon "CKNET" for Further discount on your purchase. Test your 70-532 preparation with actual exam questions.